

# A simple free test could save your life

Screening for bowel cancer





Government of Western Australia Department of Health

### For the user of this flipchart

This flipchart has been produced by WA Department of Health as a tool to assist in providing information on bowel cancer and bowel cancer screening to all West Australian community members, particularly those eligible to participate in the National Bowel Cancer Screening Program.

The flipchart has two sections:

### **Section One:**

- relates to bowel cancer and screening using the faecal occult blood test
- explains how to reduce the risk of bowel cancer

### Section Two:

- explains the follow-up after a positive screening test
- describes a colonoscopy

The flipchart can be used as a specific educational tool for the National Bowel Cancer Screening Program or to provide general information about bowel cancer or bowel cancer screening.

The flipchart can be used in small group situations or for one-on-one information sharing.

Users of this flipchart are encouraged to modify the wording provided to suit their particular community. Users of the flipchart may use the whole flipchart or certain sections as appropriate to their client's needs.

### Acknowledgements

This flipchart has been adapted from the original work titled 'You're looking good on the outside, but what about the inside? Screening for bowel cancer' developed by Queensland Bowel Cancer Screening Program, Queensland Health, in 2008.

The original adapted WA version was developed in 2009 and updated in 2018. The WA Bowel Cancer Screening Implementation Team would like to thank members of the flipchart working group for their advice and support in the consultation, review and development process. Special thanks to the illustrator, Julie Haysom.

This resource has been developed to support people with low English comprehension and literacy skills; however we acknowledge using interpreters may make the audience feel more comfortable.

The Translating and Interpreting Service (TIS National) is an interpreting service provided by the Department of Home Affairs for people who do not speak English and for agencies and businesses that need to communicate with their non-English speaking clients.

The TIS National immediate phone interpreting service is available 24 hours a day, every day of the year for the cost of a local phone call for any person or organisation in Australia who needs an interpreter.

### **Contact Details**

General Enquiries: 1300 655 820 Immediate Phone Interpreting: 131 450

Halo Goeie dag ل الترجيب متاف Selam Mingala ba 你好 Ahoj Zdravo Hej Guten Tag Bonjour Szia Γειά σου Hei uhan Heilo हेलो Salve Ciao 今日は Bongu 여보 Hallo Olá Selamat datang الو Witaj Алло Buna здороваться Hola Zdravo Здраво Китиsta สัวส์ดี Merhaba Xin chào

## The bowel

The bowel helps digest our food.

It absorbs the water and nutrients we need to stay healthy.

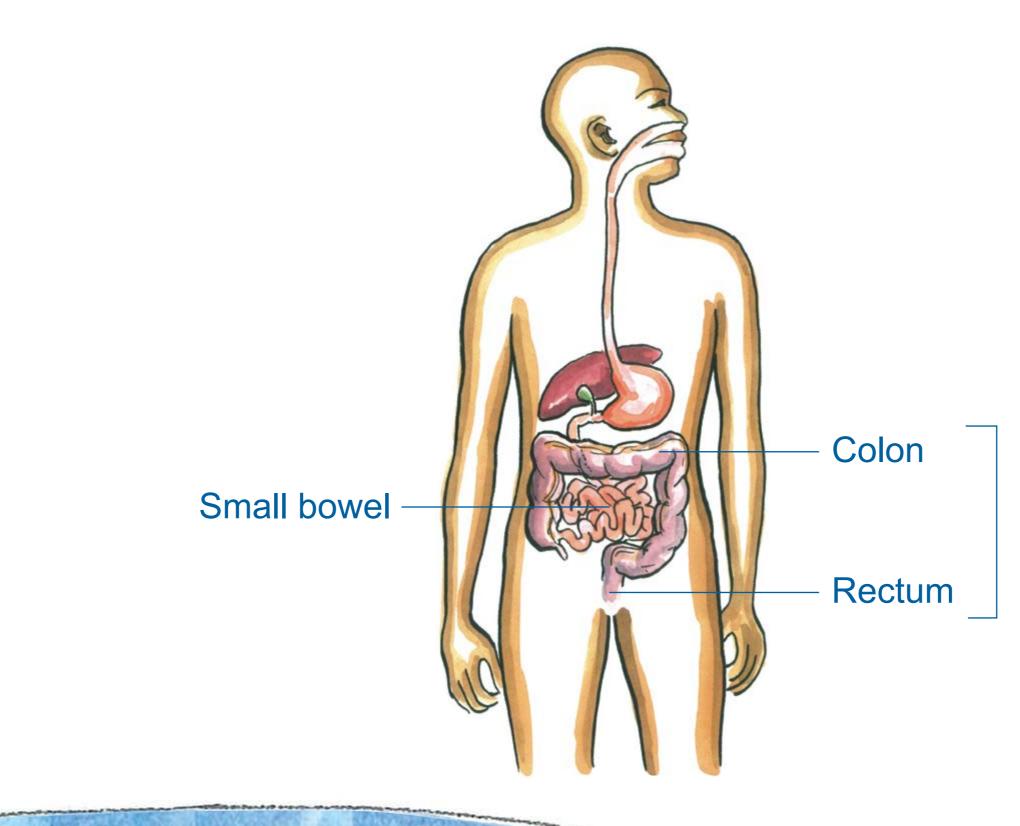
It gets rid of solid waste from the body as faeces (bowel motion, poo or use other words for this).

The bowel is made up of two main parts:

1. The small bowel

2. The large bowel; includes the colon and the rectum





### The bowel

### Large bowel

# What is bowel cancer?

**Bowel cancer is an abnormal growth that most** often is found inside the large bowel.

It develops from small growths in the lining of the bowel wall known as polyps. This can take years.

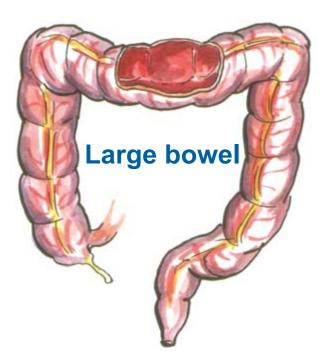
Polyps can look like small lumps, a small bunch of grapes or like cherries on stalks.

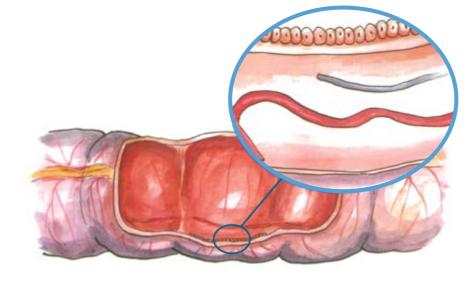
Not all polyps will grow into cancer.

If polyps are found early, they can be removed.

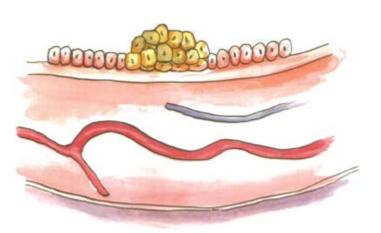




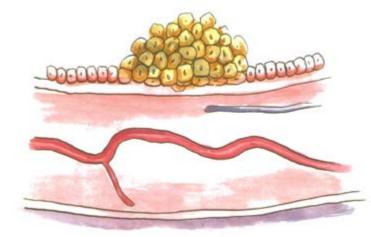




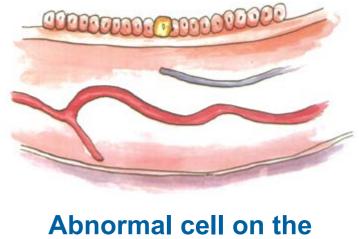
Normal cells on the lining of the bowel wall

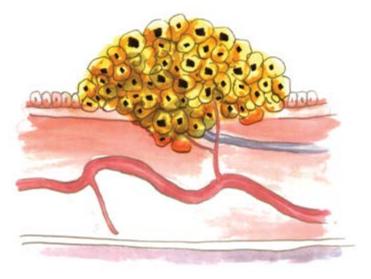


**Multiple abnormal cells** 



Polyp





### What is bowel cancer?

### lining of the bowel wall


### **Bowel cancer**



### Who gets bowel cancer?

- Bowel cancer can occur in both men and women. Bowel cancer is the second most common cancer in Australia that affects both men and women.
- **Approximately 1 in 29 Australians will develop** bowel cancer between the ages of 50-74.

### 1 in every 29 people between the ages of 50-74



### Who gets bowel cancer?











# What are the risks?

**Everyone is at risk of bowel cancer, but particularly** men and women who:

- Are aged 50 years and over
- Are overweight
- Smoke
- Are not physically active
- Have a high alcohol intake

- Have close family who have had bowel cancer or bowel diseases
- Have bowel diseases (eg. Inflammation) Or **bowel irregularities**







Aged over 50



No physical activity



### **Drink heavily**



### What are the risks?



### Smoke

### Have family with bowel cancer

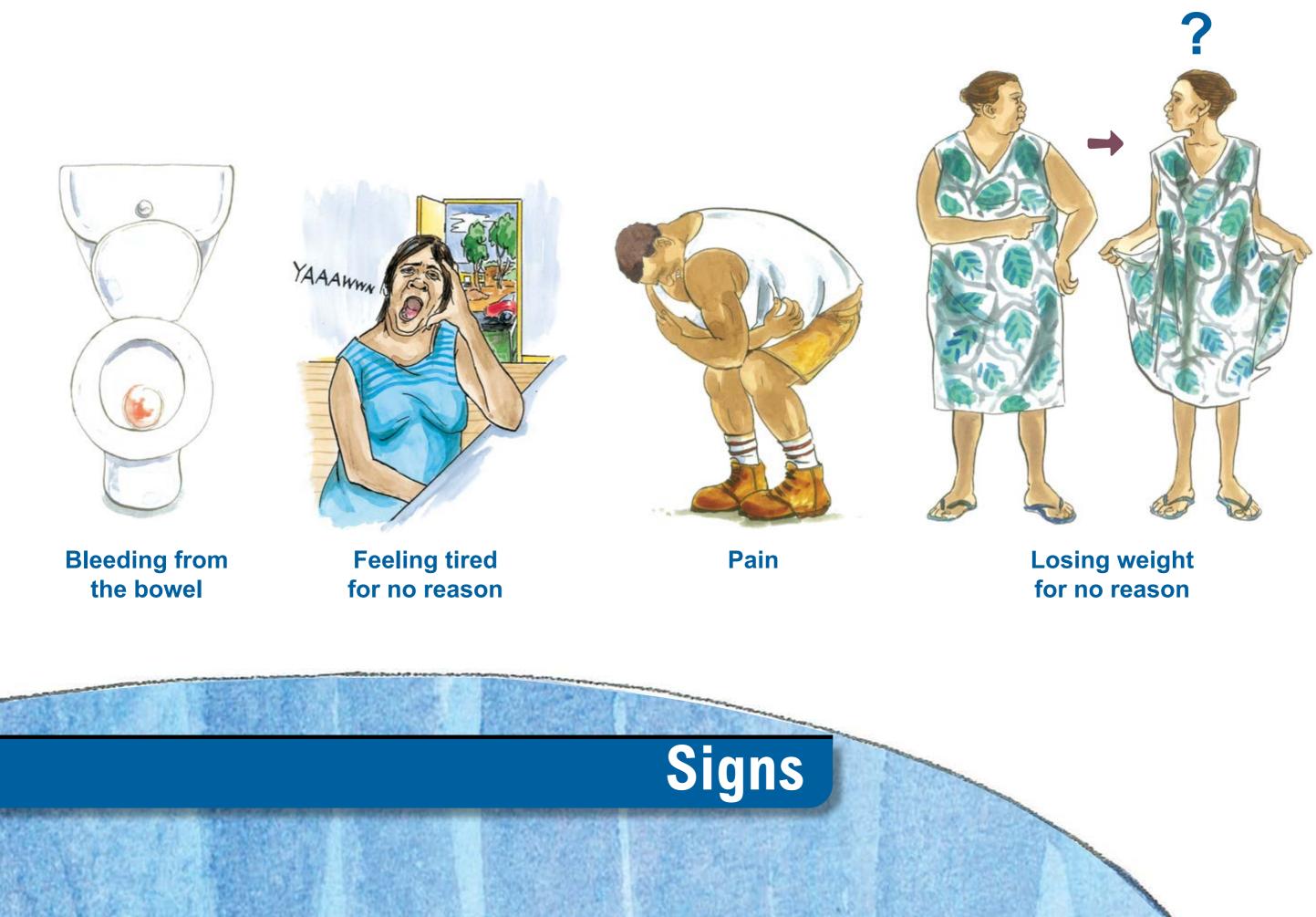
# Signs

**Bowel cancer can happen without any obvious signs. However, signs can include:** 

- **1. Bleeding from the bowel**
- **2. Feeling tired for no reason**
- 3. Pain in your abdomen (tummy)
- 4. Loss of weight for no reason
- 5. Changes in your normal bowel habits

If you have any of these signs, you should see your doctor.





# **The Program**

The Australian Government is sending out bowel cancer screening kits\* to men and women aged 50-74.

These people will receive kits in the mail or from a Health Worker or Nurse (in some areas only).

You can do the test yourself at home in privacy. It's quick, easy and doesn't hurt.

\* known as Faecal Occult Blood Tests or FOBT.



- Get a <u>FREE</u> kit
  in the mail
- Do test yourself at home



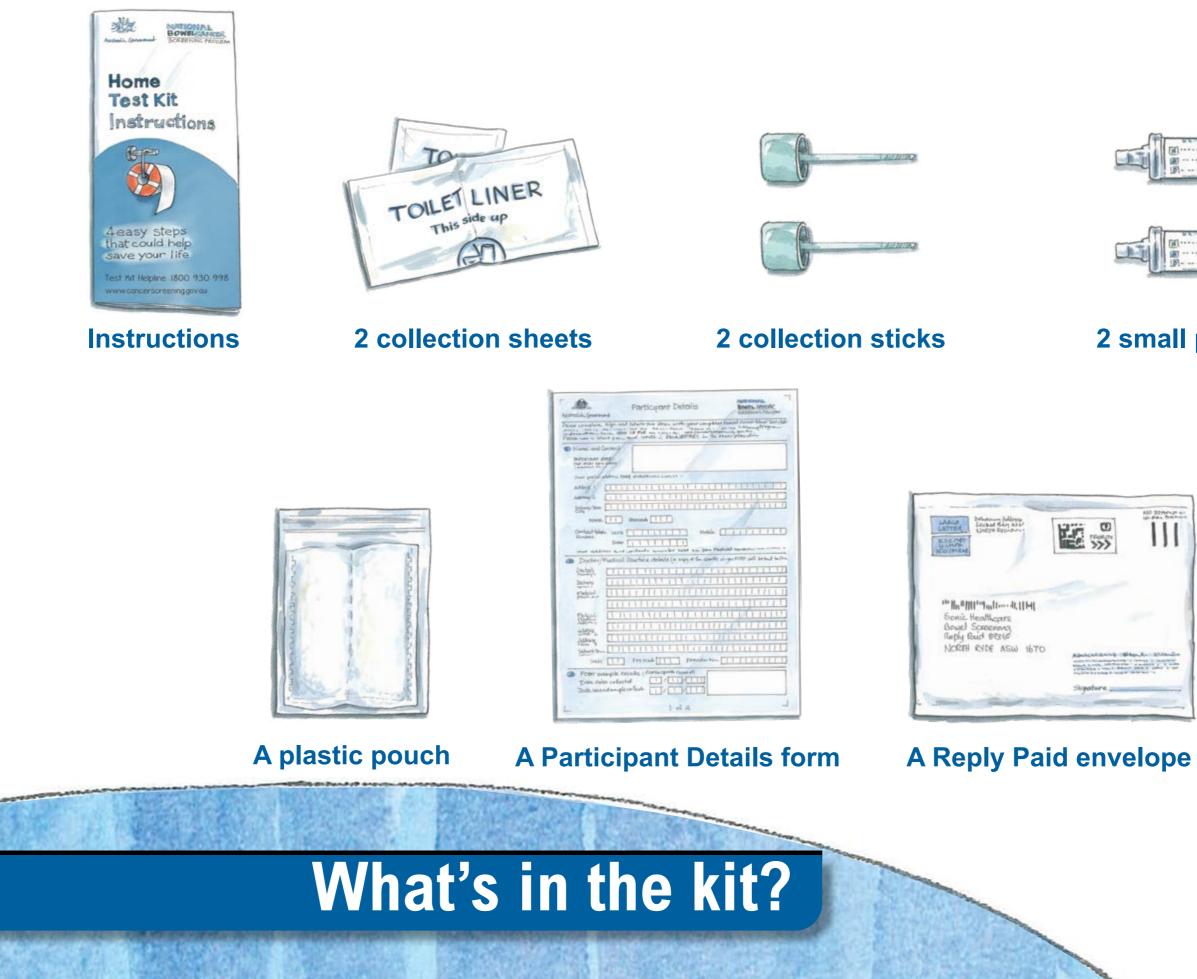
### The Program

# What's in the kit?

### In your kit, you will find:

- Instructions on how to complete the kit
- 2 collection sheets
- 2 collection sticks
- 2 small plastic tubes
- 1 plastic pouch

- A Participant Details form to complete and return with the samples
- A Reply Paid envelope







### 2 small plastic tubes

# How to do the test

- 1. On one tube write your name [N], date of birth [A], circle the correct sex and write the date you did the sample [D].
- 2. Pass urine, then flush the toilet.
- 3. Put the paper sheet in the toilet bowl on top of the water with the picture facing up. If the paper sinks it is still okay to do the test.
- 4. Pass the faeces (bowel motion, poo or use other words for this) onto the paper sheet.
- 5. Insert the tip of the collection stick into the faeces (bowel motion).
- Drag the tip of the stick along the *faeces* (bowel motion) back and forward a few times. 6.
- 7. Insert the collection stick into the top of the small tube.
- 8. Flush away the paper sheet.

You will need to do this again using the second collection stick. This should be taken from another faeces sample (bowel motion), not the same as the first. If you have more than one bowel motion on the same day, you can collect both samples on that day.

Keep the sample in a cool, dry place or in the fridge (do not freeze) away from food until the second sample is taken, or take it to your clinic.



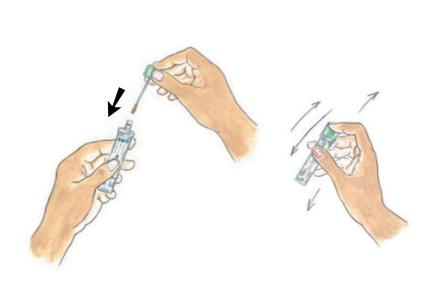


STEP 1

STEP 2

STEP 3

STEP 4





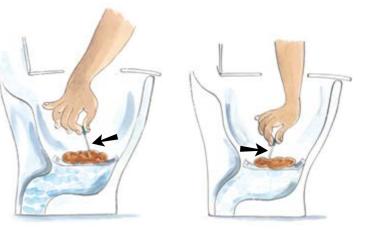


**STEP 7** 



STEP 9

### How to do the test



**STEP 5 - 6** 

Repeat steps 1-9 using your second collection stick when you pass your next bowel motion, ideally within 2-3 days.


**STEP 10** 

# **Returning the test**

- **1.** Place the two tubes into the plastic pouch.
- 2. Fill in your Participant Details form.
- **3.** Put your Participant Details form and the plastic pouch with the tubes into the envelope.
- 4. Post the Reply Paid sealed envelope or give it to a **Health Worker or Nurse.**
- 5. The test will be sent by post to a laboratory for screening.








2. Fill in your Participant **Details form.** 





4. Post the Reply Paid sealed envelope or give it to a Health Worker or Nurse.

### **Returning the test**

### 3. Put your Participant Details form and the plastic pouch with the tubes into the envelope.



# Your results

You will receive the results in the mail or from your health worker two to three weeks later.

A negative test result means no blood was found. You will get another test in 2 years. You should still look out for signs of bowel cancer.

A positive test result means blood was found. You need to see a doctor for more tests (for example, a colonoscopy). It does not always mean that you have cancer but it is important to check why there was blood in your faeces (bowel motion).



or





No blood found. Retest in 2 years



### Your results

### Blood found. See doctor for more tests

# **Need help?**

If you have questions about your result you should speak with your local nurse, a local health worker or a doctor.







**Practice Nurse** 

**Health Worker** 

**Local Doctor** 


### Need help?

# Help stop bowel cancer

Being healthy can help prevent bowel cancer. To reduce your risk of bowel cancer:

- 1. Eat a healthy diet
- 2. Eat more fruit and vegetables
- 3. Keep at a healthy body weight
- 4. Be physically active
- 5. Quit smoking or stay a non-smoker
- 6. Avoid or cut down alcohol intake
- 7. If over 50, do the simple home test when it's your time





### Help stop bowel cancer









Why change our habits? For you. For family. To be around your community for a long time.

\* End of screening test section.

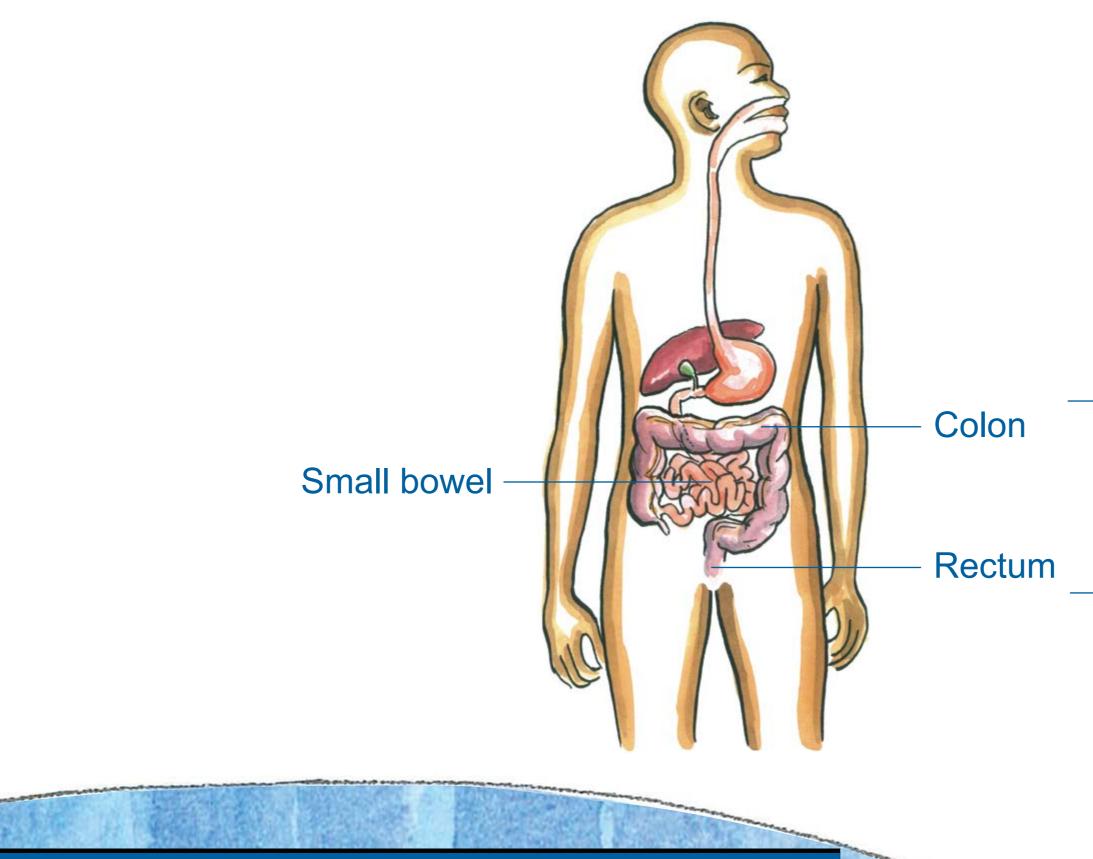
### A simple free test could save your life



### Why change our habits?







### Colonoscopy

### Large bowel

# What happens next?

- First of all don't panic. A positive result does not mean cancer.
- If you need to have more tests (like a colonoscopy), you will be advised by your doctor, nurse or health care worker.
- They will ask you questions about your health to make sure you are ok to go ahead with the test.
- They will also give you more information about the test and can answer any questions you may have about it.
- They will also help organise your appointment for the test.



### What happens next?

# What is the next test?

The next test is called a colonoscopy which takes a better look inside of you.

- 1. You will need to make changes to your diet a couple of days before your test. You won't eat solids for 24 hours before the test.
- 2. 24 hours before your colonoscopy, you will be asked to drink a special medicine to help clear your bowels. This medicine will make your bowel motions loose, so you will need to have close access to a toilet.
- 3. You will need to go to the hospital to have your test. You may need to travel to a hospital depending where you live. You should take someone with you for support. They can wait with you or come back later.
- 4. At the hospital you will be given a needle to make you drowsy. Your doctor or nurse will explain more at the time of the colonoscopy.



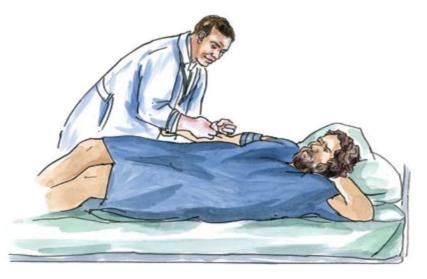
1. No solid food for 24 hours before the colonoscopy.



2. 24 hours before your colonoscopy, you will be asked to drink a special medicine to help clear your bowels. You will need to have close access to a toilet.



3. Go to hospital



4. Needle to make you drowsy

### What is the next test?







# What is the next test?

- 5. Once drowsy, the doctor will insert a flexible tube with a camera into your back passage (bottom). The doctor can see the inside of your bowel. If there are any changes the doctor can take a sample (biopsy). The test takes between 15-60 minutes.
- 6. Once the test is over, you will need a couple of hours to recover before you can go home.
- 7. Because you have had a sedative, you will need someone to help take you home and be with you after the test for at least 24 hours.



6. Soon after...



7. Need help going home

### What is the next test?



# After the test

- 1. If you had sedation, you should not drive a car, travel on public transport alone, operate machinery, sign legal documents or drink alcohol for 24 hours.
- 2. You may also feel some minor discomfort after the test (pressure, bloating, cramping). This should wear off after one or two days.
- 3. If tissue samples were taken, or polyps were removed, during the test you may notice small amounts of blood in your faeces afterwards (less than half a cup). This should disappear after one or two days.
- 4. If pain or bleeding is severe, or does not go away after three or four days speak with your local nurse or doctor straight away. The doctor who did the colonoscopy should also be notified.



### After the test



### **Results**

There are a number of possible things that a colonoscopy might find.

- **1. Nothing (clear)** No polyps or cancer. This means you have a low risk of getting bowel cancer within the next 10 years. No test though is 100% accurate so see your doctor if you notice any signs later. You will be asked to do the home test again when recommended.
- **2. Polyps** The doctor will usually remove them when doing the colonoscopy. The doctor will talk to you about what follow-up you will need.
- **3.** Cancer Will probably need surgery. Your doctor will talk to you about the next steps. If found early, the chance of a full recovery is high. Most people will be able to go back to their current lifestyle.
- **4. Other conditions** The colonoscopy may find other bowel diseases or irregularities. Your doctor will follow these up with you.



1. Nothing found. Do home test again when recommended





3. Cancer found. Need treatment



### Results

2. Polyps found. Your doctor will talk to you about what follow-up you need.



4. Other conditions found. Your doctor will discuss with you.

# **Need help?**

If you have questions about your result you should speak with your local nurse, a local health worker or a doctor.







**Practice Nurse** 

**Health Worker** 

**Local Doctor** 

### Need help?

